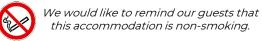
# Inventory Eco-lodge

Kitchen		
Dishes		
Plate	4	Cutlery tray
Soupe plate	4	Trivet
Small plate	4	Jerricane
Bowl	4	Equipments
Coffee cup	4	Table
Under cup	4	Chair
Glass	4	Refrigerator
Jug	1	Microwave
Salad bowl	1	Coffee maker
Serving plate	1	Electric hobs
Wine glass	4	Washing rack
Knife	6	Brush
Fork	6	Broom
Spoon	6	Sweep and dustpan
Coffee spoon	6	Мор
Stainless steele pan	2	Bucket
Frying pan	1	Garbage can
Sauté pan	1	Basin
Pan lid	2	Room
Strainer	1	Pillow 60x60
Salad spinner	1	Duvet 140x200cm
Salad set	1	Duvet 240x220cm
Wooden spoon	1	Terrasse
Spatula wood	1	Table + chairs
Serving spoon	1	Parasol + stand
Skimmer	1	
Bread knife	1	
LZ'E - L L 'E -	1	
Kitchen knife		
Carving knife	1	
Carving knife	1	
Carving knife Peeling knife	1	
Carving knife Peeling knife Ladle	1 1	
Carving knife Peeling knife Ladle Spatula Can opener Rasp	1 1 1 1	
Carving knife Peeling knife Ladle Spatula Can opener Rasp Corkscrew	1 1 1 1	We would like to remind ou this accommodation is no
Carving knife Peeling knife Ladle Spatula Can opener Rasp Corkscrew Cutting board	1 1 1 1 1	
Carving knife Peeling knife Ladle Spatula Can opener Rasp Corkscrew	1 1 1 1 1 1	



1+4 ]+]

## Cleaning instructions eco-lodge

We remind you that the furniture (table-chairs) and duvets should not be removed from your accommodation during your stay.

## Before your departure, we ask you to: In the kitchen and de living room:

- clean the cooking plates, microwave and coffee machine, empty and clean the refrigerator, switch off (to 0) and leave the doors open;
- clean the table and store and put the stools away;
- put away the clean tableware and cutlery (let us know what is missing or broken);
- · empty and clean the waste bin and the compost bin;
- empty and clean the Jerri-can;
- throw your rubbish bags in the sorting containers at the entrance of the campsite (using the badge on your key ring);

#### In the bedrooms:

- fold the blankets and store the pillows on the bed;
- empty and clean the cupboards (and make sure you haven't forgotten anything);

## **Outside:**

- clean the garden furniture and stack the chairs;
- remove and store the parasol;

## In the accommodation before leaving:

- cleaning the floor in each room with the broom and mop
- · put the clean and rinsed cleaning materials back in the cupboard
- make sure that lights and radiators are turned off and windows are closed
- please lock your accommodation and return the keys to the campsite reception

You can also subscribe to the cleaning package during your stay. If this is the case, please ask for it as soon as possible at the reception.

## Cleaning package: from 29 €



## **Inventory Chalet**

Kitchen	1	2	Trivet	1	1
Dishes	BTR	BTR	Cutlery tray	1	1
Plate	6	6			
Soup plate	6	6	Equipments		
Small plate	6	6	Table	1	1
Glass	6	6	Chair	5	5
Wine glass	6	6	Fridge	1	1
Bowl	6	6	Microwaves	1	1
Coffee cup	6	6	Coffee maker	1	1
Under cup	6	6	Television and remote controle	1	1
Egg cup	6	6	Dish washer	1	1
Jug	1	1	Washing rack	1	1
Measure cup	1	1	Broom	1	1
Salad bowl	2	2	Sweep and dustpan	1	1
Serving plate	2	2	Mop and bucket	1	1
Knife	8	8	Basin	1	1
Fork	8	8	Rubbish can	1	1
Spoon	8	8	Compost bin	1	1
Coffee spoon	8	8	Bathroom		
Kitchen knife	1	1	Waste basket	1	2
Bread knife	1	1	WC		
Coming Imifa	7	7	Toilet brush	1	2
Carving knife	1	1	Tollet brush	-	
Peeling knife	1	1	Bedrooms		
_		_		6	6
Peeling knife	1	1	Bedrooms		6 2
Peeling knife Salad set	1	1	Bedrooms Pillow 60x60	6	
Peeling knife Salad set Wooden spoon	1 1 1	1 1 1	Bedrooms Pillow 60x60 Duvet 140x200cm	6 2	2
Peeling knife Salad set Wooden spoon Spatula wood Serving spoon Skimmer	1 1 1	1 1 1 1	Pillow 60x60 Duvet 140x200cm Duvet 240x220cm Terrasse Table	6 2	2
Peeling knife Salad set Wooden spoon Spatula wood Serving spoon Skimmer Ladle	1 1 1 1	1 1 1 1	Bedrooms  Pillow 60x60  Duvet 140x200cm  Duvet 240x220cm  Terrasse	6 2 2	2
Peeling knife Salad set Wooden spoon Spatula wood Serving spoon Skimmer	1 1 1 1 1	1 1 1 1 1	Pillow 60x60 Duvet 140x200cm Duvet 240x220cm Terrasse Table	6 2 2	2 2
Peeling knife Salad set Wooden spoon Spatula wood Serving spoon Skimmer Ladle	1 1 1 1 1 1	1 1 1 1 1 1	Pillow 60x60 Duvet 140x200cm Duvet 240x220cm Terrasse Table	6 2 2	2 2
Peeling knife Salad set Wooden spoon Spatula wood Serving spoon Skimmer Ladle Corkscrew Can opener Stainless steel pan	1 1 1 1 1 1	1 1 1 1 1 1 1	Pillow 60x60 Duvet 140x200cm Duvet 240x220cm Terrasse Table	6 2 2	2 2
Peeling knife Salad set Wooden spoon Spatula wood Serving spoon Skimmer Ladle Corkscrew Can opener	1 1 1 1 1 1 1	1 1 1 1 1 1 1 1	Pillow 60x60 Duvet 140x200cm Duvet 240x220cm Terrasse Table	6 2 2	2 2
Peeling knife Salad set Wooden spoon Spatula wood Serving spoon Skimmer Ladle Corkscrew Can opener Stainless steel pan	1 1 1 1 1 1 1 1 1	1 1 1 1 1 1 1 1 1	Pillow 60x60 Duvet 140x200cm Duvet 240x220cm Terrasse Table	6 2 2	2 2
Peeling knife Salad set Wooden spoon Spatula wood Serving spoon Skimmer Ladle Corkscrew Can opener Stainless steel pan Stainless steel casserole	1 1 1 1 1 1 1 1 2	1 1 1 1 1 1 1 1 1 2	Pillow 60x60 Duvet 140x200cm Duvet 240x220cm Terrasse Table	6 2 2	2 2
Peeling knife Salad set Wooden spoon Spatula wood Serving spoon Skimmer Ladle Corkscrew Can opener Stainless steel pan Stainless steel casserole Frying pan	1 1 1 1 1 1 1 1 1 2 1	1 1 1 1 1 1 1 1 1 2 1	Pillow 60x60  Duvet 140x200cm  Duvet 240x220cm  Terrasse  Table  Chairs  We would like to remind our gues	6 2 2 1 6 6 6 6 6 6 6 6 6 6 6 6 6 6 6 6	2 2 1 6
Peeling knife Salad set Wooden spoon Spatula wood Serving spoon Skimmer Ladle Corkscrew Can opener Stainless steel pan Stainless steel casserole Frying pan Sauté pan Pan lid Rasp	1 1 1 1 1 1 1 1 2 1 2	1 1 1 1 1 1 1 1 2 1 2	Pillow 60x60 Duvet 140x200cm Duvet 240x220cm  Terrasse Table Chairs	6 2 2 1 6 6 6 6 6 6 6 6 6 6 6 6 6 6 6 6	2 2 1 6
Peeling knife Salad set Wooden spoon Spatula wood Serving spoon Skimmer Ladle Corkscrew Can opener Stainless steel pan Stainless steel casserole Frying pan Sauté pan Pan lid Rasp Cutting board	1 1 1 1 1 1 1 1 2 1 2	1 1 1 1 1 1 1 1 2 1 2	Pillow 60x60  Duvet 140x200cm  Duvet 240x220cm  Terrasse  Table  Chairs  We would like to remind our gues	6 2 2 1 6 6 6 6 6 6 6 6 6 6 6 6 6 6 6 6	2 2 1 6
Peeling knife Salad set Wooden spoon Spatula wood Serving spoon Skimmer Ladle Corkscrew Can opener Stainless steel pan Stainless steel casserole Frying pan Sauté pan Pan lid Rasp	1 1 1 1 1 1 1 1 2 1 2 1	1 1 1 1 1 1 1 1 2 1 2 1	Pillow 60x60  Duvet 140x200cm  Duvet 240x220cm  Terrasse  Table  Chairs  We would like to remind our gues	6 2 2 1 6 6 6 6 6 6 6 6 6 6 6 6 6 6 6 6	2 2 1 6
Peeling knife Salad set Wooden spoon Spatula wood Serving spoon Skimmer Ladle Corkscrew Can opener Stainless steel pan Stainless steel casserole Frying pan Sauté pan Pan lid Rasp Cutting board Strainer Salad spinner	1 1 1 1 1 1 1 2 1 2 1 1	1 1 1 1 1 1 1 1 2 1 2 1 1	Pillow 60x60  Duvet 140x200cm  Duvet 240x220cm  Terrasse  Table  Chairs  We would like to remind our gues	6 2 2 1 6 6 6 6 6 6 6 6 6 6 6 6 6 6 6 6	2 2 1 6
Peeling knife Salad set Wooden spoon Spatula wood Serving spoon Skimmer Ladle Corkscrew Can opener Stainless steel pan Stainless steel casserole Frying pan Sauté pan Pan lid Rasp Cutting board Strainer	1 1 1 1 1 1 1 2 1 2 1 1 1	1 1 1 1 1 1 1 1 2 1 2 1 1 1	Pillow 60x60  Duvet 140x200cm  Duvet 240x220cm  Terrasse  Table  Chairs  We would like to remind our gues	6 2 2 1 6 6 6 6 6 6 6 6 6 6 6 6 6 6 6 6	2 2 1 6

## Cleaning instructions Chalet

We remind you that the furniture (table + chairs) must not be removed from your accommodation during your stay.

## Before your departure, we ask you to:

## .In the kitchen and living room:

- Clean the cooking plates, sink, microwave, coffee machine, as well as emptying and cleaning the refrigerator, turning it off (set to O) and leaving its doors open;
- · Clean the table and store the chairs:
- · Emptying and cleaning the garbage bins and compost bin;
- Throw your rubbish bags in the sorting containers at the entrance of the campsite (by using the badge on your key ring)

#### In the bedrooms

- · Folding duvets and storing pillows on the bed;
- Emptying and cleaning the cupboards (checking that you have not forgotten anything);

#### In the bathroom:

• Clean the shower, sink and mirror, and then clean the toilet and wastebasket;

## Outdoor

• Cleaning the garden furniture and stacking the chairs;

## In the accommodation before leaving:

- Cleaning the floor in each room with the broom and mop;
- Put the rinsed and clean cleaning materials back in the cupboard;
- Check that lights and radiators are switched off, windows and taps closed;
- Lock your accommodation and return the keys to the campsite reception.

You can also subscribe to the cleaning package during your stay. If this is the case, please ask for it as soon as possible at the reception.

## Cleaning package: from 49 €



## Inventory Cottage/Gite

Kitchen	1	2	Trivet		1
Dishes	RM	RM			1
Plate	6	6	Cutlery tray	1	1
Soup plate	6	6	Equipment		
Small plate	6	6	Table	1	1
Glass	6	6	Chair	6	6
Wine glass	6	6	Fridge	1	1
Bowl	6	6	Microwave	1	1
Coffee cup	6	6	Coffee maker	1	1
Under cup	6	6	Water kettle	1	1
Egg cup	6	6	Television and remote control	1	1
Jug	1	1	TV decoder	1	1
Measure cup	1	1	Dish washer	1	1
Salad	2	2	Washing rack	1	1
Serving tray	2	2	Broom	1	1
Stainless steel serving tray	1	1	Sweep and dustpan	1	1
Knife	8	8	Mop and bucket	1	1
Fork	8	8	Basin	1	1
Spoon	8	8	Rubbish can	1	1
Coffee spoon	8	8	Compost bin	1	1
Kitchen knife	1	1	Bathroom		
Bread knife	1	1	Small rubbish bin	1	1
Carving knife	1	1	Toilets		
Peeling knife	1	1	Toilet brush	1	1
Salad set	1	1	Bedrooms		
Wooden spoon	1	1	Pillow 60x60	5	6
Spatula wood	1	1	Duvet 140x200cm	5	6
Serving spoon	1	1	Duvet 240x220cm	1	1
Skimmer	1	1	Terrace		
Ladle	1	1	Picknick table	1	1
Kitchen scissors	1	1	Parasol and stand	1	1
Whip	1	1			
Corkscrew	1	1			
Can opener	1	1			
Stainless steel pan	2	2			
Stainless steel casserole	1	1	We would like to remind our guests	that	
Frying pan	2	2	this accommodation is non-smoki.		
Sauté pan	1	1			



1

1

1

Pan lid Rasp

Colander

Cutting board

## Equipment Cottage/gite

## **TV GUIDE**

1 – Turn on the TV with the large remote control

2 – Turn on the decoder with the small remote control

3 – Use the set-top box remote control to change channels

## Your TV is not working?

Check whether the television is set to the following sender "HDMI ".

Press the top right button on the large remote control "imput" and select "HDMI"



## Instructions radiator

Some heaters have a touch screen, use the buttons to turn on, adjust and turn off the heater. If your screen does not light up, press the switch on the radiator located in the upper right corner behind the radiator to turn it on

## A technical problem?

Please report any technical problems to the campsite reception and do not take action yourself.

## Cleaning instructions Cottage/Gite

We remind you that the furniture (table + chairs) must not be removed from your accommodation during your stay.

## Before your departure, we ask you to: In the kitchen and living room:

- Clean the cooking plates, the sink, the microwave, and the coffee machine, as well as empty and clean the refrigerator, turn it off (to the O position) and leave its doors open;
- · Clean the table and store the chairs;
- Store the clean tableware (and let us know what is missing or broken);
- Store the parasol and drying rack in the accommodation (in the cupboard);
- Clean and empty the waste- and compost bin;
- Put your rubbish bags in the sorting containers on the car park of the gîtes village or at the entrance to the campsite (by using the badge on your key ring)

#### In the bedrooms:

- · Folding duvets and storing pillows on the bed;
- Empty and clean the cupboards (making sure you haven't forgotten anything);

## In the bathroom / toilet:

 Clean the shower/bathtub, washbasin and mirror, and then clean the toilet and wastebasket;

#### **Outdoor:**

Clean the garden furniture and stack the chairs;

## In the accommodation before your departure:

- Cleaning the floor in each room with the broom and mop;
- Put the rinsed and clean cleaning materials back in the cupboard;
- Check that lights and radiators are switched off, windows and taps closed;
- Lock your accommodation and return the keys to the campsite reception.

You can also subscribe to the cleaning package during your stay. If this is the case, please ask for it as soon as possible at the reception.

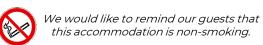
## Cleaning package: from 49 €



# **Inventory Glamping**

Cutlery tray

uipments	
	1
	1
	1
1	1
1	1
1 -	1
1	1
an 1 '	1
1	1
1	1
1	1
1	1
athroom	
1	1
1 .	1
edrooms	
4 !	5
2 3	3
1	1
Terrace	
1	1
2 3	3
1	1
4 8	8
1	1
1	1
1	1
	1



# Cleaning instructions Glamping

We remind you that the furniture (table + chairs) must not be removed from your accommodation during your stay.

## Before your departure, we ask you to: In the kitchen and living room:

- Clean the cooking plates, the sink, the microwave, and the coffee machine, as well as empty and clean the refrigerator, turn it off (to the O position) and leave its doors open;
- · Clean the table and store the chairs;
- Store the clean tableware (and let us know what is missing or broken);
- Clean and empty the waste- and compost bin;
- Put your rubbish bags in the sorting containers at the entrance of the campsite (by using the badge on your key ring)

#### In the bedrooms:

- Fold the duvets and store the pillows on the bed;
- Empty and clean the cupboards (and make sure that you haven't forgotten anything)

## In the bathroom and toilet

- Clean the shower, washbasin and mirror, and then clean the toilet and wastebasket;
- Put your dirty sheets in the shower.

#### **Outdoor:**

 Clean the garden furniture and store and place the cushions inside on the table;

## In the accommodation before your departure:

- Cleaning the floor in each room with the broom and mop;
- · Put the rinsed and clean cleaning materials back in the cupboard;
- Check that lights and radiators are switched off, windows and taps closed.

You can also subscribe to the cleaning package during your stay. If this is the case, please ask for it as soon as possible at the reception.

## Cleaning package: from 50 €



## Inventory **Mobile home**

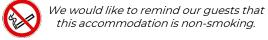
Bread knife

Salad spinner

Plastic cutting board

Kitchen	4/6	6/8	Trivet
Dishes			Tray
Plate	8	10	Dishes rack
Soup plate	8	10	Cutlery tray
Small plate	8	10	Equipments
Bowl	6	8	Fridge
Coffee cup	6	8	Microwave
Under cup	6	8	Coffee maker
Glass	6	8	Washing rack
Wine glass	6	8	Brush broom
Jug	1	1	Broom
Steak knife	8	10	Sweep and dustpan
Fork	8	10	Мор
Spoon	8	10	Bucket
Coffee spoon	8	10	Rubbish can (16L)
Stainless steel pan	2	2	Ashtray
Stainless steel casserole	1	1	Bathroom
Frying pan	1	1	Toilet set
Sauté pan	1	1	Bedrooms
Colander	1	1	Pillow 60x60
Salad set	1	1	Duvet 140x200cm
Pan lid	1	1	Duvet 240x220cm
Microwave bell	1	1	Terrace
Wooden spoon	1	1	Table
Spatula wood	1	1	Chair
Serving spoon	1	1	
Black skimmer	1	1	
Black ladle	1	1	
Meat fork	1	1	
Spatula	1	1	
Can opener	1	1	We would like to remind our this accommodation is non-
Rasp	1	1	this accommodation is non-
Corkscrew	1	1	
Kitchen scissors	1	1	
Kitchen knife	1	1	
Carving knife	1	1	
Peeling knife	1	1	

1



8

## Cleaning instructions Mobile home

We remind you that the furniture (table + chairs) must not be removed from your accommodation during your stay.

## Before your departure, we ask you to: In the kitchen and living room:

- Clean the cooking plates, the sink, the microwave, and the coffee machine, as well as empty and clean the refrigerator, turn it off (to the O position) and leave its doors open;
- · Clean the table and store the chairs;
- Store the clean tableware (and let us know what is missing or broken);
- Clean and empty the waste- and compost bin;
- Put your rubbish bags in the sorting containers at the entrance of the campsite (by using the badge on your key ring)

## In the bedrooms:

- Fold the duvets and store the pillows on the bed;
- Empty and clean the cupboards (and make sure that you haven't forgotten anything)

## In the bathroom and toilet

- Clean the shower, washbasin and mirror, and then clean the toilet and wastebasket:
- Put your dirty sheets in the shower.

## **Outdoor:**

· Clean the garden furniture and stack the chairs;

## In the accommodation before your departure:

- Cleaning the floor in each room with the broom and mop;
- Put the rinsed and clean cleaning materials back in the cupboard;
- Check that lights and radiators are switched off, windows and taps closed;
- Lock your accommodation and return the keys to the campsite reception.

You can also subscribe to the cleaning package during your stay. If this is the case, please ask for it as soon as possible at the reception.

## Cleaning package: from 49 €



## Inventory Causse tent

Kitchen		
Dishes		
Plate	4	Cutlery tray
Soupe plate	4	Trivet
Small plate	4	Tray
Bowl	4	Equipments
Coffee cup	4	Table
Under cup	4	Chair
Glass	4	Refrigerator
Jug	1	Microwave
Salad bowl	1	Coffee maker
Serving plate	1	Electric hobs
Wine glass	4	Washing rack
Knife	6	Brush
Fork	6	Broom
Spoon	6	Sweep and dustpan
Coffee spoon	6	Мор
Stainless steel pan	2	Bucket
Frying pan	1	Garbage can
Sauté pan	1	Basin
Pan lid	2	Jerricane
Colander	1	Rooms
Salad spinner	1	Pillow 60x60
Salad set	1	Duvet 140x200cm
Wooden spoon	1	Duvet 240x220cm
Spatula wood	1	Terrace
Servin spoon	1	Picknick table
Skimmer	1	
Bread knife	1	
Kitchen knife	1	
Carving knife	1	We would like to remind our
Peeling knife	1	this accommodation is non-
Ladle	1	
Spatula	1	
Can opener	1	
Rasp	1	
Corkscrew	1	
Cutting board	1	
Carving knife Peeling knife Ladle Spatula Can opener Rasp Corkscrew	1 1 1 1 1	We would like to remind of this accommodation is t

Microwave bell

guests that n-smoking.

1

4 2 1

## Cleaning instructions Causse tent

We remind you that the furniture (table + chairs) must not be removed from your accommodation during your stay.

## Before your departure, we ask you to: In the kitchen and living room:

- Clean the cooking plates, the sink, the microwave, and the coffee machine, as well as empty and clean the refrigerator, turn it off (to the O position) and leave its doors open;
- · Clean the table and store the chairs;
- Store the clean tableware (and let us know what is missing or broken);
- Clean and empty the waste- and compost bin;
- · Clean and empty the Jerri can;
- Put your rubbish bags in the sorting containers at the entrance of the campsite (by using the badge on your key ring)

#### **Bedrooms**

- Fold the duvets and store the pillows on the bed;
- · Make sure that you haven't forgotten anything;

#### **Outdoor:**

· Clean the garden table;

## In the accommodation before your departure:

- Clean the floor in each room with the broom and mop;
- Put the rinsed and clean cleaning materials back in the tent;
- · Check that lights are switched off;
- · Lock your accommodation.

You can also subscribe to the cleaning package during your stay. If this is the case, please ask for it as soon as possible at the reception.

## Cleaning package: from 29 €

